


Colby made CC Cycle 1 (World History) Bookmarks for kids to checklist their “Who Was” books. Print on cardstock to place in matching books. Go to www.colbybooks.com. Click Cycle 1 Activities for activities to do (order of activities follows the Classical Conversations memory work model).



CYCLE 1: Week 1

SYNC: King Tut (History: Roman Gods)


- Finish the book. Write the most exciting part on the back of this bookmark.
- Do the activities that go along with this book at www.colbybooks.com (click Cycle 1 Activities).

My favorite activity was:

My least favorite activity was:

Take the post-test. Did you pass? What was your score?

Print off your certificate and put it in a 3-ring binder. Collect all 24!



CYCLE 1: Week 2

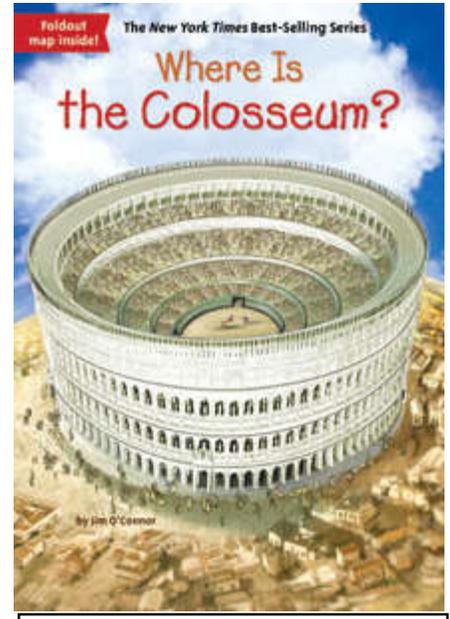
SYNC: Bible/Historic Document (History: 10 Commandments)

- Read the 10 Commandments with your family. Write 5 of them on the back of this bookmark.
- Do the activities that go along with this week at www.colbybooks.com (click Cycle 1 Activities).

My favorite activity was:

My least favorite activity was:

There is no post-test. Celebrate!



CYCLE 1: Week 3

SYNC: Colosseum (History: Roman Gods)

- Finish the book. Write the most exciting part on the back of this bookmark.
- Do the activities that go along with this book at www.colbybooks.com (click Cycle 1 Activities).


My favorite activity was:

My least favorite activity was:

Take the post-test. Did you pass? What was your score?

Print off your certificate and put it in a 3-ring binder. Collect all 24!

Colby made CC Cycle 1 (World History) Bookmarks for kids to checklist their “Who Was” books. Print on cardstock to place in matching books. Go to www.colbybooks.com. Click Cycle 1 Activities for activities to do (order of activities follows the Classical Conversations memory work model).



CYCLE 1: Week 3-Alt

ALT SYNC: Alexander G. Bell
(SciProject Week 2: Telegraph)


- Finish the book. Write the most exciting part on the back of this bookmark.
- Follow the activities map that goes along with this book at www.colbybooks.com (click Cycle 1 Activities).

My favorite activity was:

My least favorite activity was:

Take the post-test. Did you pass? What was your score?

Print off your certificate and put it in a 3-ring binder. Collect all 24!



CYCLE 1: Week 4

SYNC: 7 Wonders (History: 7 Wonders of the Ancient World)


- Finish the book. Write the most exciting part on the back of this bookmark.
- Follow the activities map that goes along with this book at www.colbybooks.com (click Cycle 1 Activities).

My favorite activity was:

My least favorite activity was:

Take the post-test. Did you pass? What was your score?

Print off your certificate and put it in a 3-ring binder. Collect all 24!



CYCLE 1: Week 4-Alt

ALT SYNC: Rachel Carson
(SciProject: Pollution)

- Finish the book. Write the most exciting part on the back of this bookmark.
- Follow the activities map that goes along with this book at www.colbybooks.com (click Cycle 1 Activities).


My favorite activity was:

My least favorite activity was:

Take the post-test. Did you pass? What was your score?

Print off your certificate and put it in a 3-ring binder. Collect all 24!

Colby made CC Cycle 1 (World History) Bookmarks for kids to checklist their “Who Was” books. Print on cardstock to place in matching books. Go to www.colbybooks.com. Click Cycle 1 Activities for activities to do (order of activities follows the Classical Conversations memory work model).



CYCLE 1: Week 5

SYNC: Julius Caesar (History: Romans)

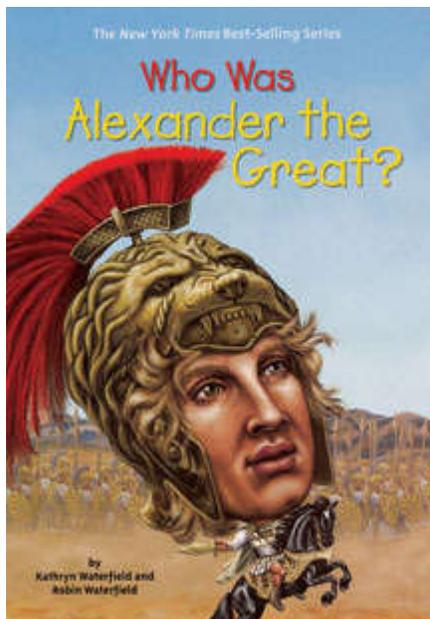
- Finish the book. Write the most exciting part on the back of this bookmark.
- Follow the activities map that goes along with this book at www.colbybooks.com (click Cycle 1 Activities).

My favorite activity was:

My least favorite activity was:

Take the post-test. Did you pass? What was your score?

Print off your certificate and put it in a 3-ring binder. Collect all 24!



CYCLE 1: Week 6

SYNC: Alexander the Great (History: Greeks)


- Finish the book. Write the most exciting part on the back of this bookmark.
- Follow the activities map that goes along with this book at www.colbybooks.com (click Cycle 1 Activities).

My favorite activity was:

My least favorite activity was:

Take the post-test. Did you pass? What was your score?

Print off your certificate and put it in a 3-ring binder. Collect all 24!



CYCLE 1: Week 7

SYNC: Jesus (Timeline Week 7, card 43: Jesus the Messiah)

- Finish the book. Write the most exciting part on the back of this bookmark.
- Follow the activities map that goes along with this book at www.colbybooks.com (click Cycle 1 Activities).


My favorite activity was:

My least favorite activity was:

Take the post-test. Did you pass? What was your score?

Print off your certificate and put it in a 3-ring binder. Collect all 24!

Colby made CC Cycle 1 (World History) Bookmarks for kids to checklist their “Who Was” books. Print on cardstock to place in matching books. Go to www.colbybooks.com. Click Cycle 1 Activities for activities to do (order of activities follows the Classical Conversations memory work model).



CYCLE 1: Week 8a

SYNC: Queen Victoria (History: Imperialism)


- Finish the book. Write the most exciting part on the back of this bookmark.
- Follow the activities map that goes along with this book at www.colbybooks.com (click Cycle 1 Activities).

My favorite activity was:

My least favorite activity was:

Take the post-test. Did you pass? What was your score?

Print off your certificate and put it in a 3-ring binder. Collect all 24!



CYCLE 1: Week 8b

SYNC: Gandhi (History: Imperialism: part 2)


- Finish the book. Write the most exciting part on the back of this bookmark.
- Follow the activities map that goes along with this book at www.colbybooks.com (click Cycle 1 Activities).

My favorite activity was:

My least favorite activity was:

Take the post-test. Did you pass? What was your score?

Print off your certificate and put it in a 3-ring binder. Collect all 24!



CYCLE 1: Week 9

SYNC: Confucius (History: Lao-tzu, Confucius in China)

- Finish the book. Write the most exciting part on the back of this bookmark.
- Follow the activities map that goes along with this book at www.colbybooks.com (click Cycle 1 Activities).


My favorite activity was:

My least favorite activity was:

Take the post-test. Did you pass? What was your score?

Print off your certificate and put it in a 3-ring binder. Collect all 24!

Colby made CC Cycle 1 (World History) Bookmarks for kids to checklist their “Who Was” books. Print on cardstock to place in matching books. Go to www.colbybooks.com. Click Cycle 1 Activities for activities to do (order of activities follows the Classical Conversations memory work model).



CYCLE 1: Week 10

SYNC: Dalai Lama (History: Loosely Buddhism influence in Japan: Japan’s Heian period)


- Finish the book. Write the most exciting part on the back of this bookmark.
- Follow the activities map that goes along with this book at www.colbybooks.com (click Cycle 1 Activities).

My favorite activity was:

My least favorite activity was:

Take the post-test. Did you pass? What was your score?

Print off your certificate and put it in a 3-ring binder. Collect all 24!



CYCLE 1: Week 11

SYNC: Machu Picchu (Timeline Week 11, Card #77: Incas of South America)


- Finish the book. Write the most exciting part on the back of this bookmark.
- Follow the activities map that goes along with this book at www.colbybooks.com (click Cycle 1 Activities).

My favorite activity was:

My least favorite activity was:

Take the post-test. Did you pass? What was your score?

Print off your certificate and put it in a 3-ring binder. Collect all 24!



CYCLE 1: Week 12

SYNC: Genghis Khan (Timeline Week 12, Card #78: Genghis Khan rules the Mongols)

- Finish the book. Write the most exciting part on the back of this bookmark.
- Follow the activities map that goes along with this book at www.colbybooks.com (click Cycle 1 Activities).


My favorite activity was:

My least favorite activity was:

Take the post-test. Did you pass? What was your score?

Print off your certificate and put it in a 3-ring binder. Collect all 24!

Colby made CC Cycle 1 (World History) Bookmarks for kids to checklist their “Who Was” books. Print on cardstock to place in matching books. Go to www.colbybooks.com. Click Cycle 1 Activities for activities to do (order of activities follows the Classical Conversations memory work model).



CYCLE 1: Week 13

SYNC: Marco Polo (Timeline Week 12, Card #81: Marco Polo’s Journey to China)


- Finish the book. Write the most exciting part on the back of this bookmark.
- Follow the activities map that goes along with this book at www.colbybooks.com (click Cycle 1 Activities).

My favorite activity was:

My least favorite activity was:

Take the post-test. Did you pass? What was your score?

Print off your certificate and put it in a 3-ring binder. Collect all 24!



CYCLE 1: Week 14

SYNC: Queen Elizabeth (Timeline Week 14, card #93: Age of Absolute Monarchs)


- Finish the book. Write the most exciting part on the back of this bookmark.
- Follow the activities map that goes along with this book at www.colbybooks.com (click Cycle 1 Activities).

My favorite activity was:

My least favorite activity was:

Take the post-test. Did you pass? What was your score?

Print off your certificate and put it in a 3-ring binder. Collect all 24!



CYCLE 1: Week 15

SYNC: Galileo (Timeline: Week 15, card #101: Age of Enlightenment)

- Finish the book. Write the most exciting part on the back of this bookmark.
- Follow the activities map that goes along with this book at www.colbybooks.com (click Cycle 1 Activities).

My favorite activity was:


My least favorite activity was:

Take the post-test. Did you pass? What was your score?

Print off your certificate and put it in a 3-ring binder. Collect all 24!

Colby Salzman is an 12 year old Tennessee kid who loves History and “Who Was” historic books. You can buy these books for your kids and community as sync’d set at www.colbybooks.com.

Colby made CC Cycle 1 (World History) Bookmarks for kids to checklist their “Who Was” books. Print on cardstock to place in matching books. Go to www.colbybooks.com. Click Cycle 1 Activities for activities to do (order of activities follows the Classical Conversations memory work model).



CYCLE 1: Week 16

SYNC: Pompeii (Science Week 16 and Week 17: Kinds of Volcanoes and Parts of Volcanoes)


- Finish the book. Write the most exciting part on the back of this bookmark.
- Follow the activities map that goes along with this book at www.colbybooks.com (click Cycle 1 Activities).

My favorite activity was:

My least favorite activity was:

Take the post-test. Did you pass? What was your score?

Print off your certificate and put it in a 3-ring binder. Collect all 24!



CYCLE 1: Week 17

SYNC: Fredrick Douglass (Timeline: Week 17, card #116: Missouri Compromise)


- Finish the book. Write the most exciting part on the back of this bookmark.
- Follow the activities map that goes along with this book at www.colbybooks.com (click Cycle 1 Activities).

My favorite activity was:

My least favorite activity was:

Take the post-test. Did you pass? What was your score?

Print off your certificate and put it in a 3-ring binder. Collect all 24!



CYCLE 1: Week 18

SYNC: Andrew Jackson (Timeline Week 18, card #120: Cherokee Trail of Tears)

- Finish the book. Write the most exciting part on the back of this bookmark.
- Follow the activities map that goes along with this book at www.colbybooks.com (click Cycle 1 Activities).


My favorite activity was:

My least favorite activity was:

Take the post-test. Did you pass? What was your score?

Print off your certificate and put it in a 3-ring binder. Collect all 24!

Colby made CC Cycle 1 (World History) Bookmarks for kids to checklist their “Who Was” books. Print on cardstock to place in matching books. Go to www.colbybooks.com. Click Cycle 1 Activities for activities to do (order of activities follows the Classical Conversations memory work model).



CYCLE 1: Week 18Alt

ALT SYNC: Sitting Bull ((loosely Timeline Week 18, card #120: Cherokee Trail of Tears)

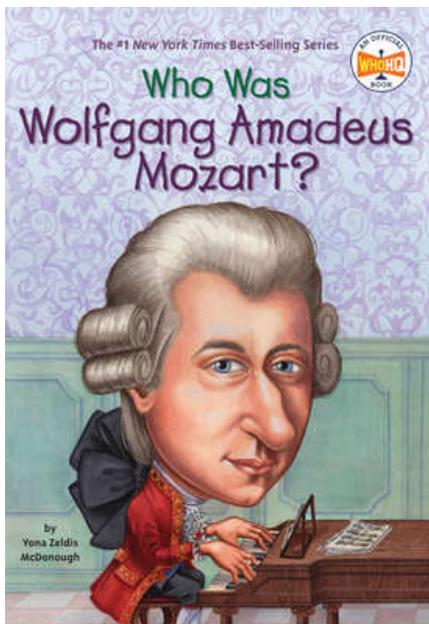
- Finish the book. Write the most exciting part on the back of this bookmark.
- Follow the activities map that goes along with this book at www.colbybooks.com (click Cycle 1 Activities).

My favorite activity was:

My least favorite activity was:

Take the post-test. Did you pass? What was your score?

Print off your certificate and put it in a 3-ring binder. Collect all 24!



CYCLE 1: Week 19

SYNC: Mozart (Fine Arts: Composers: The Classical Period: Mozart)


- Finish the book. Write the most exciting part on the back of this bookmark.
- Follow the activities map that goes along with this book at www.colbybooks.com (click Cycle 1 Activities).

My favorite activity was:

My least favorite activity was:

Take the post-test. Did you pass? What was your score?

Print off your certificate and put it in a 3-ring binder. Collect all 24!



CYCLE 1: Week 19Alt

ALT SYNC: Jacques Cousteau (Science: Week 18 and Week 19: Ocean Floor and Ocean Zones)

- Finish the book. Write the most exciting part on the back of this bookmark.
- Follow the activities map that goes along with this book at www.colbybooks.com (click Cycle 1 Activities).


My favorite activity was:

My least favorite activity was:

Take the post-test. Did you pass? What was your score?

Print off your certificate and put it in a 3-ring binder. Collect all 24!

Colby made CC Cycle 1 (World History) Bookmarks for kids to checklist their “Who Was” books. Print on cardstock to place in matching books. Go to www.colbybooks.com. Click Cycle 1 Activities for activities to do (order of activities follows the Classical Conversations memory work model).



CYCLE 1: Week 20

SYNC: The Great Depression
(Timeline Week 20, card #140:
Great Depression & New Deal)


- Finish the book. Write the most exciting part on the back of this bookmark.
- Follow the activities map that goes along with this book at www.colbybooks.com (click Cycle 1 Activities).

My favorite activity was:

My least favorite activity was:

Take the post-test. Did you pass? What was your score?

Print off your certificate and put it in a 3-ring binder. Collect all 24!



CYCLE 1: Week 21

SYNC: Earnest Shackleton
(Timeline Week 22, card#152:
Antarctic Treaty)

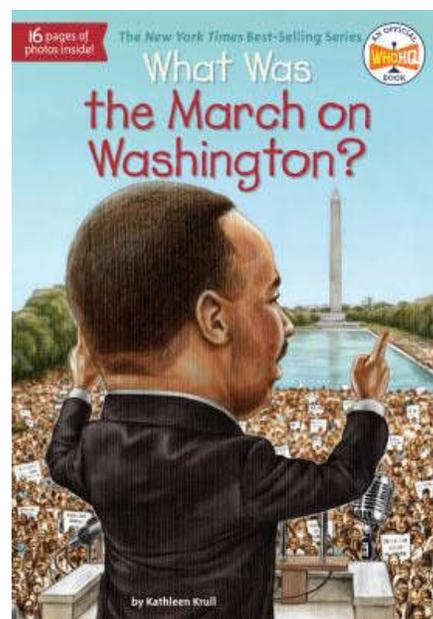
- Finish the book. Write the most exciting part on the back of this bookmark.
- Follow the activities map that goes along with this book at www.colbybooks.com (click Cycle 1 Activities).

My favorite activity was:

My least favorite activity was:

Take the post-test. Did you pass? What was your score?

Print off your certificate and put it in a 3-ring binder. Collect all 24!



CYCLE 1: Week 22

SYNC: March on Washington
(Timeline Week 23, card #157:
MLK and the Civil Rights Mvmt)

- Finish the book. Write the most exciting part on the back of this bookmark.
- Follow the activities map that goes along with this book at www.colbybooks.com (click Cycle 1 Activities).


My favorite activity was:

My least favorite activity was:

Take the post-test. Did you pass? What was your score?

Print off your certificate and put it in a 3-ring binder. Collect all 24!

Colby made CC Cycle 1 (World History) Bookmarks for kids to checklist their “Who Was” books. Print on cardstock to place in matching books. Go to www.colbybooks.com. Click Cycle 1 Activities for activities to do (order of activities follows the Classical Conversations memory work model).



CYCLE 1: Week 23

SYNC: Berlin Wall (Timeline Week 23, card #157): Fall of Communism in Eastern Europe


- Finish the book. Write the most exciting part on the back of this bookmark.
- Follow the activities map that goes along with this book at www.colbybooks.com (click Cycle 1 Activities).

My favorite activity was:

My least favorite activity was:

Take the post-test. Did you pass? What was your score?

Print off your certificate and put it in a 3-ring binder. Collect all 24!



CYCLE 1: Week 24

SYNC: The White House (Timeline Week 24, cards #162-173)


- Finish the book. Write the most exciting part on the back of this bookmark.
- Follow the activities map that goes along with this book at www.colbybooks.com (click Cycle 1 Activities).

My favorite activity was:

My least favorite activity was:

Take the post-test. Did you pass? What was your score?

Print off your certificate and put it in a 3-ring binder. Collect all 24!




CYCLE 1: Weeks 1-24

Get the set at www.colbybooks.com

- Week 1: King Tut
- Week 2: Read the Bible
- Week 3: Colosseum
- Week 3 Alt: Alexander G. Bell
- Week 4: 7 Wonders
- Week 4 Alt: Rachel Carson
- Week 5: Julius Caesar
- Week 6: Alexander the Great
- Week 7: Jesus
- Week 8: Queen Victoria
- Week 8b: Mohandas Gandhi
- Week 9: Confucius
- Week 10: Dalai Lama
- Week 11: Machu Picchu
- Week 12: Genghis Khan
- Week 13: Marco Polo
- Week 14: Queen Elizabeth
- Week 15: Galileo
- Week 16: Pompeii
- Week 17: Frederick Douglass
- Week 18: Andrew Jackson
- Week 18 Alt: Sitting Bull
- Week 19: Mozart
- Week 19 Alt: Jacques Cousteau
- Week 20: Great Depression
- Week 21: Earnest Shackleton
- Week 22: March on Washington
- Week 23: Berlin Wall
- Week 24: White House

Colby Salzman is an 12 year old Tennessee kid who loves History and “Who Was” historic books. You can buy these books for your kids and community as sync’d set at www.colbybooks.com.

Colby made CC Cycle 2 (World History) Bookmarks for kids to checklist their “Who Was” books. Print on cardstock to place in matching books. Go to www.colbybooks.com. Click Cycle 2 Activities for activities to do (order of activities follows the Classical Conversations memory work model).



CYCLE 2: Week 1

SYNC: Great Pyramids (Timeline: Week 1, card #5: Egyptians)


- Finish the book. Write the most exciting part on the back of this bookmark.
- Follow the activities map that goes along with this book at www.colbybooks.com (click Cycle 1 Activities).

My favorite activity was:

My least favorite activity was:

Take the post-test. Did you pass? What was your score?

Print off your certificate and put it in a 3-ring binder. Collect all 24!



CYCLE 2: Week 2

SYNC: Great Wall (Timeline: Week 2, card #14: China)


- Finish the book. Write the most exciting part on the back of this bookmark.
- Follow the activities map that goes along with this book at www.colbybooks.com (click Cycle 1 Activities).

My favorite activity was:

My least favorite activity was:

Take the post-test. Did you pass? What was your score?

Print off your certificate and put it in a 3-ring binder. Collect all 24!



CYCLE 2: Week 3

SYNC: Chichen Itza (Timeline: Wk 3: Olmecs and Timeline: Wk 6: Mayans of Mesoamerica)

- Finish the book. Write the most exciting part on the back of this bookmark.
- Follow the activities map that goes along with this book at www.colbybooks.com (click Cycle 1 Activities).


My favorite activity was:

My least favorite activity was:

Take the post-test. Did you pass? What was your score?

Print off your certificate and put it in a 3-ring binder. Collect all 24!

Colby made CC Cycle 2 (World History) Bookmarks for kids to checklist their “Who Was” books. Print on cardstock to place in matching books. Go to www.colbybooks.com. Click Cycle 2 Activities for activities to do (order of activities follows the Classical Conversations memory work model).



CYCLE 2: Week 3Alt.

SYNC: Temple Grandin (Science: Consumers: Carnivore)


- Finish the book. Write the most exciting part on the back of this bookmark.
- Follow the activities map that goes along with this book at www.colbybooks.com (click Cycle 1 Activities).

My favorite activity was:

My least favorite activity was:

Take the post-test. Did you pass? What was your score?

Print off your certificate and put it in a 3-ring binder. Collect all 24!



CYCLE 2: Week 4

SYNC: George Washington Carver (Science: Food Chain)


- Finish the book. Write the most exciting part on the back of this bookmark.
- Follow the activities map that goes along with this book at www.colbybooks.com (click Cycle 1 Activities).

My favorite activity was:

My least favorite activity was:

Take the post-test. Did you pass? What was your score?

Print off your certificate and put it in a 3-ring binder. Collect all 24!



CYCLE 2: Week 5

SYNC: Joan of Arc (History: Hundred Years War)

- Finish the book. Write the most exciting part on the back of this bookmark.
- Follow the activities map that goes along with this book at www.colbybooks.com (click Cycle 1 Activities).


My favorite activity was:

My least favorite activity was:

Take the post-test. Did you pass? What was your score?

Print off your certificate and put it in a 3-ring binder. Collect all 24!

Colby made CC Cycle 2 (World History) Bookmarks for kids to checklist their “Who Was” books. Print on cardstock to place in matching books. Go to www.colbybooks.com. Click Cycle 2 Activities for activities to do (order of activities follows the Classical Conversations memory work model).



CYCLE 2: Week 6

SYNC: Leonardo DaVinci
(History: Renaissance Period)


- Finish the book. Write the most exciting part on the back of this bookmark.
- Follow the activities map that goes along with this book at www.colbybooks.com (click Cycle 1 Activities).

My favorite activity was:

My least favorite activity was:

Take the post-test. Did you pass? What was your score?

Print off your certificate and put it in a 3-ring binder. Collect all 24!



CYCLE 2: Week 7

SYNC: William Shakespeare
(History: Week 6: Renaissance Period)


- Finish the book. Write the most exciting part on the back of this bookmark.
- Follow the activities map that goes along with this book at www.colbybooks.com (click Cycle 1 Activities).

My favorite activity was:

My least favorite activity was:

Take the post-test. Did you pass? What was your score?

Print off your certificate and put it in a 3-ring binder. Collect all 24!



CYCLE 2: Week 8

SYNC: Ferdinand Magellan
(History: European Explorers)

- Finish the book. Write the most exciting part on the back of this bookmark.
- Follow the activities map that goes along with this book at www.colbybooks.com (click Cycle 1 Activities).

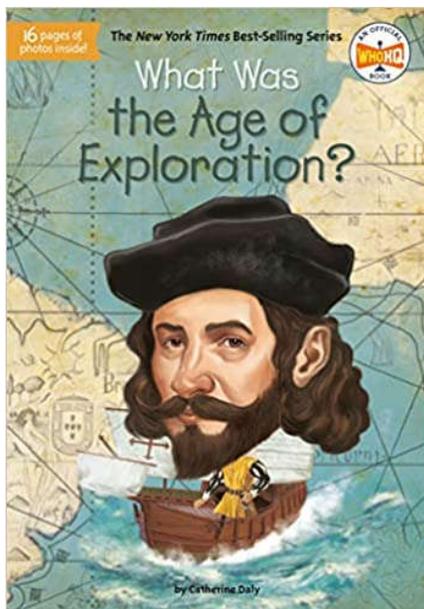
My favorite activity was:

My least favorite activity was:

Take the post-test. Did you pass? What was your score?

Print off your certificate and put it in a 3-ring binder. Collect all 24!

Colby made CC Cycle 2 (World History) Bookmarks for kids to checklist their “Who Was” books. Print on cardstock to place in matching books. Go to www.colbybooks.com. Click Cycle 2 Activities for activities to do (order of activities follows the Classical Conversations memory work model).



CYCLE 2: Week 8Alt.

SYNC: Age of Exploration
(History: European Explorers and Timeline: Wk 13)


- Finish the book. Write the most exciting part on the back of this bookmark.
- Follow the activities map that goes along with this book at www.colbybooks.com (click Cycle 1 Activities).

My favorite activity was:

My least favorite activity was:

Take the post-test. Did you pass? What was your score?

Print off your certificate and put it in a 3-ring binder. Collect all 24!



CYCLE 2: Week 9

SYNC: Henry VIII (History: Absolute Monarchs)


- Finish the book. Write the most exciting part on the back of this bookmark.
- Follow the activities map that goes along with this book at www.colbybooks.com (click Cycle 1 Activities).

My favorite activity was:

My least favorite activity was:

Take the post-test. Did you pass? What was your score?

Print off your certificate and put it in a 3-ring binder. Collect all 24!



CYCLE 2: Week 10

SYNC: Catherine the Great
(History: History of Russia)

- Finish the book. Write the most exciting part on the back of this bookmark.
- Follow the activities map that goes along with this book at www.colbybooks.com (click Cycle 1 Activities).

My favorite activity was:

My least favorite activity was:

Take the post-test. Did you pass? What was your score?

Print off your certificate and put it in a 3-ring binder. Collect all 24!

Colby made CC Cycle 2 (World History) Bookmarks for kids to checklist their “Who Was” books. Print on cardstock to place in matching books. Go to www.colbybooks.com. Click Cycle 2 Activities for activities to do (order of activities follows the Classical Conversations memory work model).



CYCLE 2: Week 11

SYNC: Marie Antoinette (History: French Revolution)


- Finish the book. Write the most exciting part on the back of this bookmark.
- Follow the activities map that goes along with this book at www.colbybooks.com (click Cycle 1 Activities).

My favorite activity was:

My least favorite activity was:

Take the post-test. Did you pass? What was your score?

Print off your certificate and put it in a 3-ring binder. Collect all 24!



CYCLE 2: Week 12

SYNC: Napoleon: (History: Battle of Waterloo)

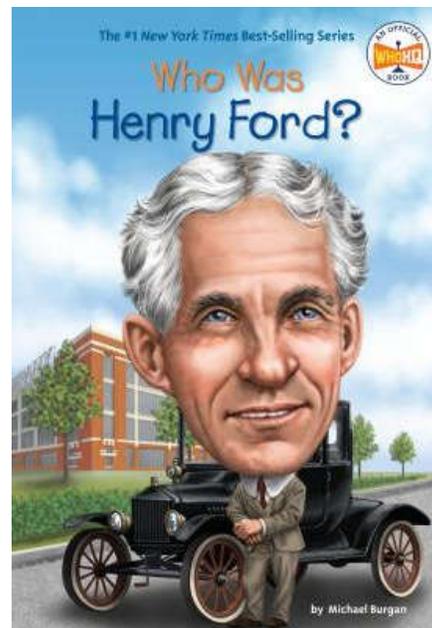
- Finish the book. Write the most exciting part on the back of this bookmark.
- Follow the activities map that goes along with this book at www.colbybooks.com (click Cycle 1 Activities).

My favorite activity was:

My least favorite activity was:

Take the post-test. Did you pass? What was your score?

Print off your certificate and put it in a 3-ring binder. Collect all 24!



CYCLE 2: Week 13

SYNC: Henry Ford (History: Industrial Revolution)

- Finish the book. Write the most exciting part on the back of this bookmark.
- Follow the activities map that goes along with this book at www.colbybooks.com (click Cycle 1 Activities).

My favorite activity was:

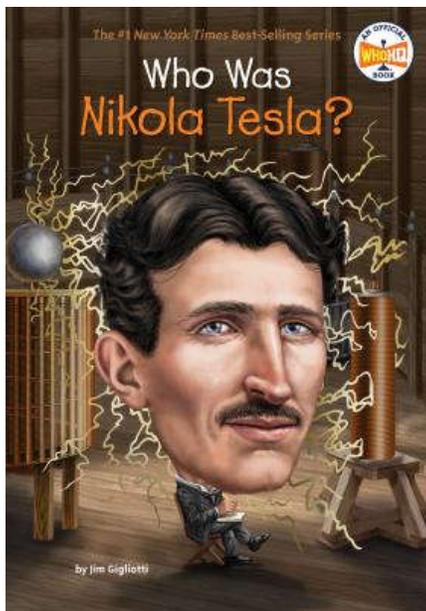
My least favorite activity was:

Take the post-test. Did you pass? What was your score?

Print off your certificate and put it in a 3-ring binder. Collect all 24!

Colby Salzman is an 12 year old Tennessee kid who loves History and “Who Was” historic books. You can buy these books for your kids and community as sync’d set at www.colbybooks.com.

Colby made CC Cycle 2 (World History) Bookmarks for kids to checklist their “Who Was” books. Print on cardstock to place in matching books. Go to www.colbybooks.com. Click Cycle 2 Activities for activities to do (order of activities follows the Classical Conversations memory work model).



CYCLE 2: Week 14

SYNC: Nicolai Tesla (Science: States of Matter: Plasma)

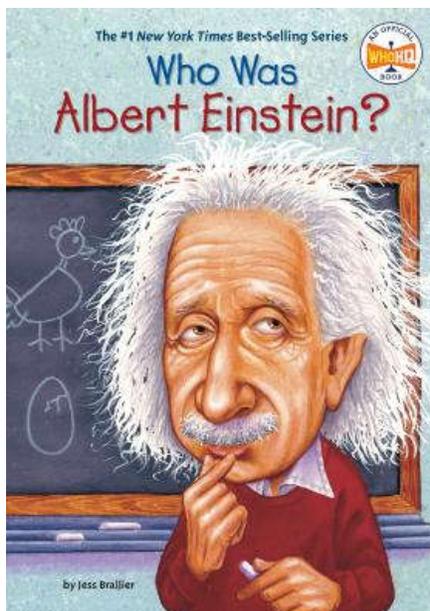
- Finish the book. Write the most exciting part on the back of this bookmark.
- Follow the activities map that goes along with this book at www.colbybooks.com (click Cycle 1 Activities).

My favorite activity was:

My least favorite activity was:

Take the post-test. Did you pass? What was your score?

Print off your certificate and put it in a 3-ring binder. Collect all 24!



CYCLE 2: Week 15

SYNC: Albert Einstein (Science: Forms of Energy)


- Finish the book. Write the most exciting part on the back of this bookmark.
- Follow the activities map that goes along with this book at www.colbybooks.com (click Cycle 1 Activities).

My favorite activity was:

My least favorite activity was:

Take the post-test. Did you pass? What was your score?

Print off your certificate and put it in a 3-ring binder. Collect all 24!



CYCLE 2: Week 16

SYNC: Claude Monet (Fine Arts: Monet)

- Finish the book. Write the most exciting part on the back of this bookmark.
- Follow the activities map that goes along with this book at www.colbybooks.com (click Cycle 1 Activities).


My favorite activity was:

My least favorite activity was:

Take the post-test. Did you pass? What was your score?

Print off your certificate and put it in a 3-ring binder. Collect all 24!

Colby made CC Cycle 2 (World History) Bookmarks for kids to checklist their “Who Was” books. Print on cardstock to place in matching books. Go to www.colbybooks.com. Click Cycle 2 Activities for activities to do (order of activities follows the Classical Conversations memory work model).



CYCLE 2: Week 17

SYNC: Winston Churchill
(History: WWII leaders)

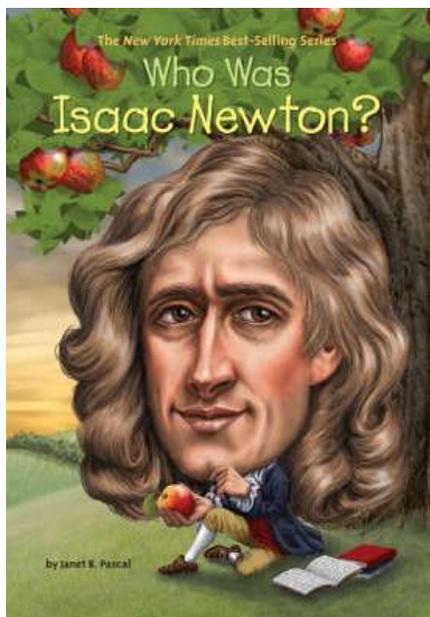
- Finish the book. Write the most exciting part on the back of this bookmark.
- Follow the activities map that goes along with this book at www.colbybooks.com (click Cycle 1 Activities).

My favorite activity was:

My least favorite activity was:

Take the post-test. Did you pass? What was your score?

Print off your certificate and put it in a 3-ring binder. Collect all 24!



CYCLE 2: Week 18

SYNC: Sir Isaac Newton
(Science: 3rd Law of Motion)


- Finish the book. Write the most exciting part on the back of this bookmark.
- Follow the activities map that goes along with this book at www.colbybooks.com (click Cycle 1 Activities).

My favorite activity was:

My least favorite activity was:

Take the post-test. Did you pass? What was your score?

Print off your certificate and put it in a 3-ring binder. Collect all 24!



CYCLE 2: Week 19

SYNC: Wright Brothers (Science Lab: Paper Airplanes)

- Finish the book. Write the most exciting part on the back of this bookmark.
- Follow the activities map that goes along with this book at www.colbybooks.com (click Cycle 1 Activities).


My favorite activity was:

My least favorite activity was:

Take the post-test. Did you pass? What was your score?

Print off your certificate and put it in a 3-ring binder. Collect all 24!

Colby made CC Cycle 2 (World History) Bookmarks for kids to checklist their “Who Was” books. Print on cardstock to place in matching books. Go to www.colbybooks.com. Click Cycle 2 Activities for activities to do (order of activities follows the Classical Conversations memory work model).



CYCLE 2: Week 20

SYNC: Vietnam War (History: Vietnam War and Geography: Southern Asia)


- Finish the book. Write the most exciting part on the back of this bookmark.
- Follow the activities map that goes along with this book at www.colbybooks.com (click Cycle 1 Activities).

My favorite activity was:

My least favorite activity was:

Take the post-test. Did you pass? What was your score?

Print off your certificate and put it in a 3-ring binder. Collect all 24!



CYCLE 2: Week 21

SYNC: Ronald Reagan (History: Cold War)

- Finish the book. Write the most exciting part on the back of this bookmark.
- Follow the activities map that goes along with this book at www.colbybooks.com (click Cycle 1 Activities).

My favorite activity was:

My least favorite activity was:

Take the post-test. Did you pass? What was your score?

Print off your certificate and put it in a 3-ring binder. Collect all 24!



CYCLE 2: Week 22

SYNC: Coretta Scott King (Timeline week 22, card #150: MLK)

- Finish the book. Write the most exciting part on the back of this bookmark.
- Follow the activities map that goes along with this book at www.colbybooks.com (click Cycle 1 Activities).

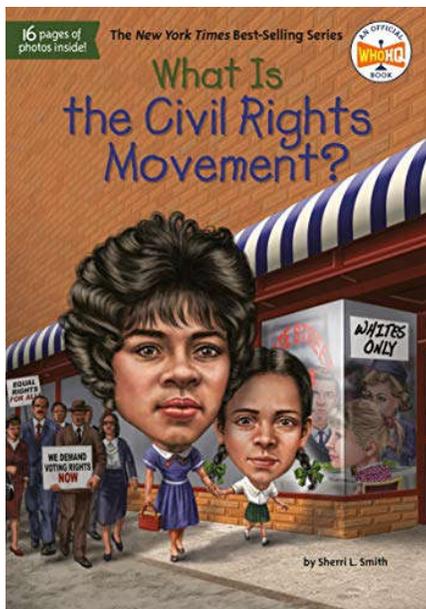
My favorite activity was:

My least favorite activity was:

Take the post-test. Did you pass? What was your score?

Print off your certificate and put it in a 3-ring binder. Collect all 24!

Colby made CC Cycle 12 (World History) Bookmarks for kids to checklist their “Who Was” books. Print on cardstock to place in matching books. Go to www.colbybooks.com. Click Cycle 2 Activities for activities to do (order of activities follows the Classical Conversations memory work model).



CYCLE 2: Week 22Alt

SYNC: Civil Rights Mvmt
(Timeline week 22, card #150: MLK)


- Finish the book. Write the most exciting part on the back of this bookmark.
- Follow the activities map that goes along with this book at www.colbybooks.com (click Cycle 1 Activities).

My favorite activity was:

My least favorite activity was:

Take the post-test. Did you pass? What was your score?

Print off your certificate and put it in a 3-ring binder. Collect all 24!



CYCLE 2: Week 23

SYNC: Marie Curie (Science: Heat Flow: Radiation)


- Finish the book. Write the most exciting part on the back of this bookmark.
- Follow the activities map that goes along with this book at www.colbybooks.com (click Cycle 1 Activities).

My favorite activity was:

My least favorite activity was:

Take the post-test. Did you pass? What was your score?

Print off your certificate and put it in a 3-ring binder. Collect all 24!



CYCLE 2: Week 24

SYNC: Nelson Mandela (History: Apartheid in S. Africa; Geography: Southern Africa)

- Finish the book. Write the most exciting part on the back of this bookmark.
- Follow the activities map that goes along with this book at www.colbybooks.com (click Cycle 1 Activities).

My favorite activity was:

My least favorite activity was:

Take the post-test. Did you pass? What was your score?

Print off your certificate and put it in a 3-ring binder. Collect all 24!

Colby made CC Cycle 2 (World History) Bookmarks for kids to checklist their “Who Was” books. Print on cardstock to place in matching books. Go to www.colbybooks.com. Click Cycle 2 Activities for activities to do (order of activities follows the Classical Conversations memory work model).



CYCLE 2: All Weeks

Get the set at www.colbybooks.com

Week 1: Great Pyramids

Week 2: Great Wall

Week 3: Chichen Itza

Week 3: Alt: Temple Grandin

Week 4: George W. Carver

Week 5: Joan of Arc

Week 6: Leonardo DaVinci

Week 7: William Shakespeare

Week 8: Ferdinand Magellan

Week 8 Alt: Age of Explorers

Week 9: Henry VIII

Week 10: Catherine the Great

Week 11: Marie Antoinette

Week 12: Napoleon

Week 13: Henry Ford

Week 14: Nicolai Tesla

Week 15: Albert Einstein

Week 16: Claude Monet

Week 17: Winston Churchill

Week 18: Sir Isaac Newton)

Week 19: Wright Brothers

Week 20: Vietnam War

Week 21: Ronald Reagan

Week 22: Coretta Scott King

Week 22 Alt: Civil Rights Mvmt

Week 23: Marie Curie

Week 24: Nelson Mandela

Colby Salzman is an 12 year old Tennessee kid who loves History and “Who Was” historic books. You can buy these books for your kids and community as sync’d set at www.colbybooks.com.